THOMPSON RIVERS UNIVERSITY

Institutional Report

Total Response Count

17,250

Survey Responses by Campus

Campus	Count	Percent
Kamloops	16,979	98%
Williams Lake	271	2%

Survey Responses by Division

Division	Count	Percent
Bob Gaglardi School of Business and Economics	4,492	26%
Faculty of Adventure, Culinary Arts and Tourism	535	3%
Faculty of Arts	3,696	21%
Faculty of Education and Social Work	1,872	11%
Faculty of Law	547	3%
Faculty of Science	4,532	26%
Faculty of Student Development	44	0%
School of Nursing	1,140	7%
School of Trades and Technology	392	2%

Survey Responses by Department

Department	Count	Percent
Accounting, Finance, and Law	1,283	7%
Adventure Studies	115	1%
Agricultural Related	476	3%
Allied Health	473	3%
Architectural and Engineering Technology	68	0%
Biological Sciences	911	5%
Career and Experiential Learning	31	0%
Communication and Visual Arts	931	5%
Computing Science	565	3%
Construction Trades	173	1%
Counselling Acad Sup and Assess	13	0%
Culinary Arts and Retail Meat	70	0%
Economics	1,025	6%
Education	931	5%
Engineering	107	1%
English Language Learning and Teaching	345	2%

Survey Responses by Course Level

Course Level	Count	Percent
1000	5,153	30%
2000	5,012	29%
3000	3,601	21%
4000	1,600	9%
5000	1,003	6%
6000	328	2%
Preparatory	553	3%

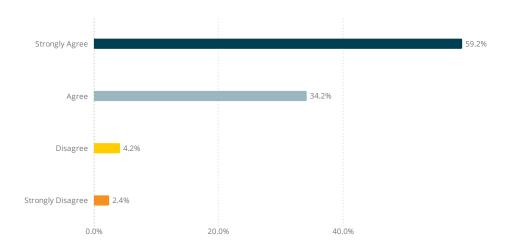
Department	Count	Percent
Environment, Culture, and Society	793	5%
Health Care Assistant	124	1%
Human Enterprise and Innovation	627	4%
Law	547	3%
Literatures, Languages, and Performing Arts	1,006	6%
Management, Intl Bus, Info, Supply Chain	1,004	6%
Marketing	553	3%
Mathematics and Statistics	845	5%
Mechanical and Welding Trades	219	1%
Natural Resource Sciences	283	2%
Nursing	1,016	6%
Philosophy, History, and Politics	468	3%
Physical Sciences	804	5%
Psychology	498	3%
Social Work and Human Service	370	2%
Tourism Management	350	2%
University and Employment Prep	226	1%

Part A. Senate Questions

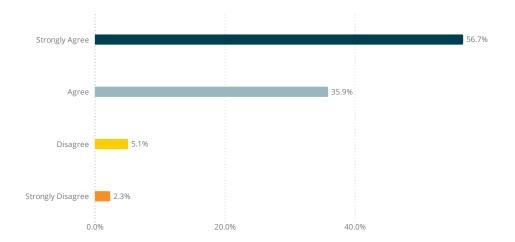
Administered to all courses.

0 = Strongly Disagree, 1 = Disagree, 2 = Agree, 3 = Strongly Agree

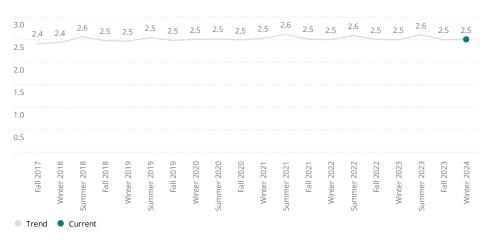
A1. The course was a valuable learning experience for me. 16,778

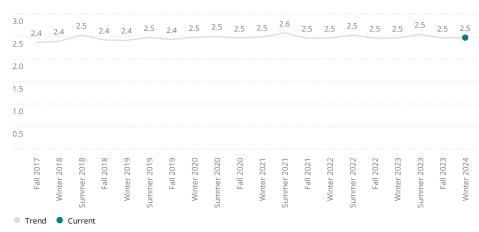


A2. The course challenged me to do my best work. 16,724

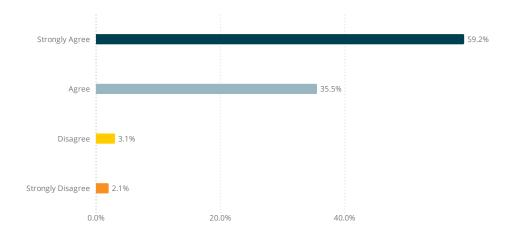


A1. Overall Score by Course Term $\triangle \nabla$

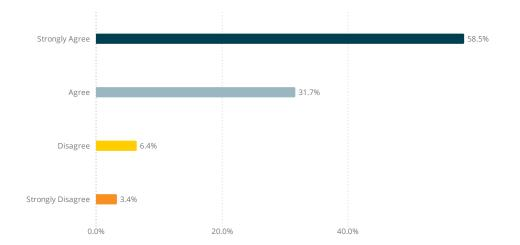


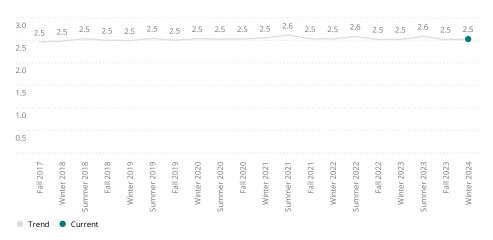


A3. I think the course content reflected the learning outcomes, as stated in the course outline. $_{16,701}$ ∇



A4. The course experience increased my appreciation for the subject matter. 16,726 ∇





A4. Overall Score by Course Term △ ▽

