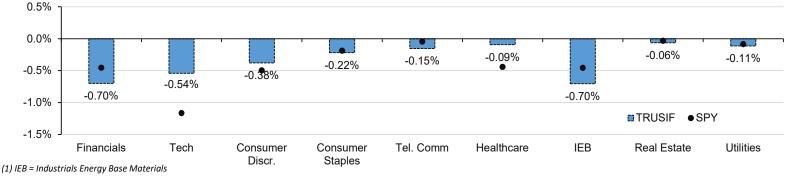


HIGHLIGHTS / COMMENTARY

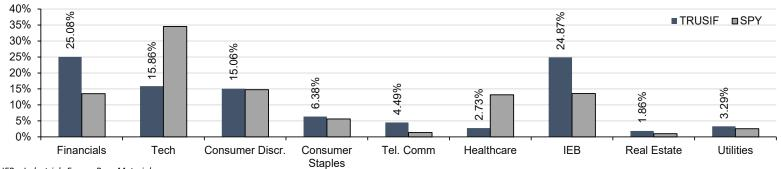
<u>Article</u>	> COVID lockdowns are back in Vouge, markets are acting pessimistic about how the Omicron variant may impact recovery.
<u>Article</u>	> Powell noted that the risk of persistently higher inflation has incresed and is now talking about an earlier taper.
<u>Article</u>	> Moderna CEO warns existing vaccines will be much less effective against Omicron variant
Article	> Consumer confidence ticks down in November, but job market still seen as very healthy
Factset	> Growth outperformed value in November with the S&P 500 down (0.83%) and the Nasdaq up +0.25%
TRUSIF	> TRUSIF has added 3 new postions: Starbucks (NDAQ: SBUX), Visa (NYSE: V), and 3M (NYSE: MMM)

NOVEMBER SECTOR RETURNS: TRUSIF vs. SPY



Source: TRUSIF Research

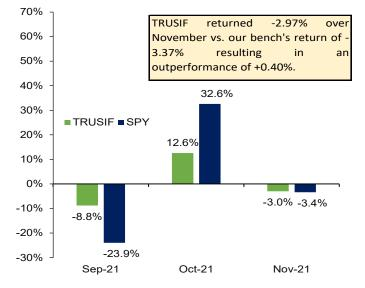
SECTOR WEIGHTING: TRUSIF vs. SPY



(1) IEB = Industrials Energy Base Materials

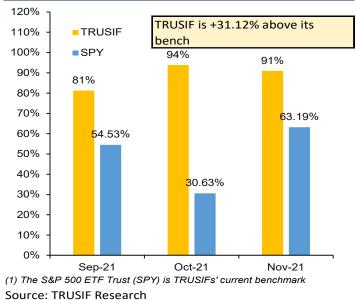
Source: TRUSIF Research

MoM RETURNS: TRUSIF vs. BENCH



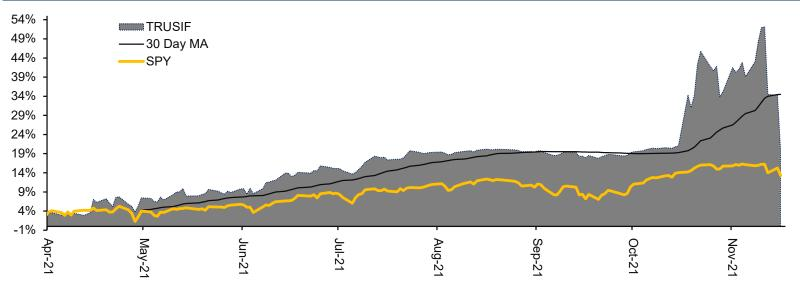
Source: TRUSIF Research

TOTAL RETURNS: TRUSIF vs. BENCH

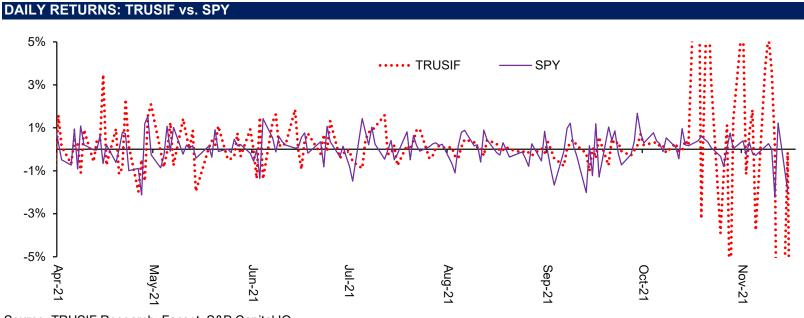


NOVEMBER 2021

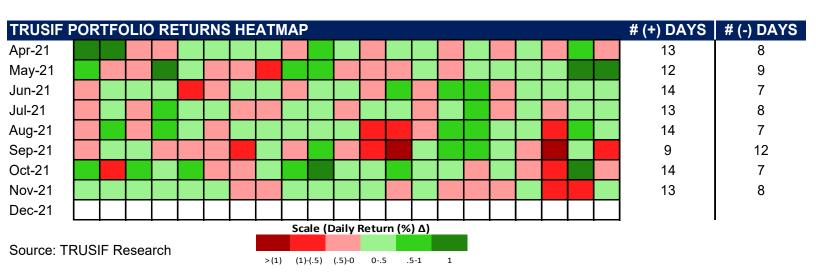
CUMULATIVE RETURNS: TRUSIF vs. SPY



Source: TRUSIF Research, Facset, S&P Capital IQ







TRUSIF SECTOR COMMENTARY:

CONSUMERS:

Sector Trends & Outlook

- > Companies are (so far) pushing inflated input costs onto consumers who don't seem bothered by higher prices
- > November performance: Discretionary (+11.3%) outperformed Staples (0.3%) by +11%
- > Autos continue to lag but supply chain management in apparel/footwear was better than expectated.
- > Overall: Retailers +3.4%; Apparel/Access.+11.6%; Restaurants (1.9%); Food/Bev +2.4%; HPC +2.2%

Company Trends & Outlook

- > SBUX: Reported (record) 4Q21 SSS +17% y/y; tough comps in China -7% y/y on COVID restrictions
- > COST: Small miss in 4Q21 earnings with US comps +9.1% (vs. Street: 11.4%); TRUSIF target remains
- > MCD: Dividend to be released on Dec-15 (\$1.38/share, +7% y/y); \$1 coffee promotion back in action
- > Main concern: labour & raw material; offseting concern: our holdings' well controlled supply chain.
- Team: Abhijay Manhas (Investment Analyst); Elham Kahlili (Research Analyst)

TECHNOLOGY & TELECOMMUNICATIONS

Sector Trends & Outlook

> Yield uncertaintity & re-imposed COVID restrictions have all weighed on tech prices over the month

> IT hardware remains challenged due to the persisting semi-conductor shortages

> Strong 3Q21 earnings score for S&P500 tech names with ~93% beating earnings expectations

> S&P 500 IT index +4% m/m was led by semi's (+11% m/m) and slightly offset by services (-7% m/m)

Company Trends & Outlook

> FB: Stock price took a big hit as Omicron made it's way through headlines spooking investors

> MSFT: The company is about to join the \$3 tln club, with a current EV of \$2.43 tln

> MSFT: Ending November, large insider trading activity was seen as CEO, Nadella, sold \$285 mln in stock.

> Overall: We are continuing to monitor the effect of Omicron on our holdings, so far, our thesis' remain.

Team: Adam Burke (Fund Manager); Yanchak Lam (Research Analyst)

INDUSTRIALS

Sector Trends & Outlook

> Industrial Production and Capacity Utilization

- > US Housing starts October and Softwood Lumber Prices : November 2021
- > Semiconductor Chip Shortage could extend through 2022, impacting Auto and Other Sectors

> Industrials and Other Sector Forward PE

Company Trends & Outlook

> 3M and Blackford collaborate to augment AI efficiencies in radiology reporting

> 3M and UN Climate Change to address climate chnages, drive collective solutions

> TRUSIF opened a position in 3M (NYSE: MMM) due to its defensive nature in a this rising rate enviroment.

Team: Daiman Mather (Investment Analyst); Manish Bohra (Research Analyst)

FINANCIALS

Sector Trends & Outlook

> Bitcoin down (0.3%) to US\$57,380, S&P Financials Index up (0.3%) on news of Omicron

- > Banks +3.8%, leading the sector on higher interest rates; Biden keeps J. Powell as the FedChair
- > Cards/payments (1.9%) weighed down on higher rates: SQ (4.2%), FOUR (3.0%), PYPL(2.5%)
- > Regulators watching crypto and will provide guidance during 2022 on crypto activity from banks

Company Trends & Outlook

- > V: Amazon is considering switching co-branded credit card to MasterCard, leaving V behind
- > COVID-19 Exposure Score: Speciality Finance (15%); Visa (10%), Mastercard (6%), Amex (4%)
- > V: Has escalated to U.S. officials issues about Modi backing India's, RuPay, for nationalist reasons.
- > TRUSIF has entered a postion in Visa (NYSE: V) on the back of large dominance in online payment space.

Team: Amir Ezati (Investment Analyst); Piyush Kumar Merwal (Research Analyst)

REAL ESTATE

Sector Trends & Outlook

- > R. Estate outperformed the broader market during November (0.72%) v. S&P 500 (0.83%)
- > Timber led, on continued housing demand, as housing starts backlogs showed continued growth.
- > On the M&A side, data centers were the top performer TRUSIF will be looking to data center REITs
- > Hotel/Office/Healthcare lagged as Omicron headlines hit these groups hard at the end of November

Company Trends & Outlook

- > 3Q21 earnings score card was 28/28, with S&P 500 constituents reporting better-than-expected FFO
- > 23/24 companies reported 3Q21 postive earnings growth, with an average growth rate of +21% y/y
- > Equity REITs YTD gainers: Retail, Self-Storage & Appts up 61%, 55%, & 48% YTD respectively
- > Mortgage REITs YTD gainers: Multi-Type (+22%); Residential (+6%); Commerical (+8%)

Team: Jacob Lawrence (Fund Manager); Sara Lawrence (Research Analyst)

NOVEMBER 2021

TRUSIF Performance Details								
	1 month	3 month	6 month	YTD				
Annualized Return								
TRUSIF	30%	61%	81%	91%				
Benchmark	20%	32%	31%	60%				
Annualized Volatility								
TRUSIF	37%	87%	106%	427%				
Benchmark	25%	61%	88%	120%				
Sharpe								
TRUSIF ^{(1) (2)}	2.00	2.58	2.95	0.98				
Benchmark	6.62	8.10	7.84	7.70				

(1) $R_p = 4\%$

(2) $R_f = 1.5\%$

Source: TRUSIF Research

TRUSIF HOLDINGS TABLE

	Target Price							
Financials	Market Value (CAD)	Portfolio Weighting (%)	Prior		Current	Avg. Price	Latest Close	Total Return
Visa	\$5,264	4%	\$275		\$275	\$195	\$208	7%
Tech & Tel. Comm								
Facebook	2,101	1%	430		415	302	332	10%
Microsoft	4,208	3%	350		370	281	333	18%
Consumer Discretion								
Starbucks	4,402	3%	125		125	111	116	4%
McDonald's	6,628	5%	275		275	245	262	7%
Consumer Staples								
Costco	4,764	3%	545		545	374	538	44%
Healthcare								
IEB ⁽¹⁾								
3M	4,880	3%	195		195	173	175	1%
Real Estate								
Utilities								
ETFs								
Vanguard Total Mrkt	19,069	13%				229	239	5%
Vanguard Canada All Cap	62,044	43%				41	43	3%

(1) IEB = Industrials Energy Basic Materials

TRUSIF ACCOUNT ACTIVITY										
Ticker	Date	Action	Shares	Cost	Sale Price	FX	Total Cost (CAD)	Capital Gain (CAD)	Return (%)	
FQ1 2021 FQ2 2021										
FB	Apr-21	Buy	5	\$301.94						
COST	Apr-21	Buy	7	\$374.00						
FQ3 2021										
MSFT	Jul-21	Buy	10	\$281.07						
VCN	Aug-21	Buy	1,150	\$41.49						
VTI	Aug-21	Buy	111	\$228.95						
FQ4 2021										
MCD	Oct-21	Buy	20	\$244.58						
VTI	Dec-21	Sell	48	\$228.95	\$231.00	USD	\$14,067	\$125.95	a 0.9%	
SBUX	Dec-21	Buy	30	\$111.48						
V	Dec-21	Buy	20	\$195.00						
MMM	Dec-21	Buy	22	\$172.76						
	~ ~									