





# The Regional Economic Value of Thompson Rivers University





HOMPSON RIVERS UNIVERSITY (TRU) creates value in many ways. The university plays a key role in helping students increase their employability and achieve their individual potential. It draws students to the region, generating new dollars and opportunities for the Thompson Rivers College Region. TRU provides students with the education, training, and skills they need to have fulfilling and prosperous careers. Furthermore, TRU is a place for students to meet new people, increase their self-confidence, and promote their overall health and well-being.

TRU influences both the lives of its students and the regional economy. The university supports a variety of industries in the Thompson Rivers College Region, serves regional businesses, and benefits the provincial government through increased tax revenues and public sector savings. The benefits created by TRU even extend to society as a whole in British Columbia, which benefits from an expanded economy and improved quality of life.

This study measures the economic impacts created by TRU on the business community and the benefits the university generates in return for the investments made by its key stakeholder groups—students, taxpayers, and society. The following two analyses are presented:



The Thompson Rivers College Region, British Columbia

TRU influences both the lives of its students and the regional economy.



# **Economic impact analysis**



## **Investment analysis**

All results reflect employee, student, and financial data, provided by the university, for fiscal year (FY) 2023-24. Impacts on the Thompson Rivers College Region economy are reported under the economic impact analysis and are measured in terms of added income. The returns on investment to students, taxpayers, and society in British Columbia are reported under the investment analysis.

<sup>\*</sup> This is the region designated for TRU by the Government of British Columbia. It consists of a group of census subdivisions in south central British Columbia.

# **Economic impact analysis**



TRU promotes economic growth in the Thompson Rivers College Region through its direct expenditures and the resulting expenditures of students and regional businesses. The university serves as an employer and buyer of goods and services for its day-to-day operations. The university's reputation and activities attract students from outside the Thompson Rivers College Region, whose expenditures benefit regional vendors. In addition, TRU is a primary source of postsecondary education to Thompson Rivers College Region residents and a supplier of trained workers to regional industries, enhancing overall productivity in the regional workforce.

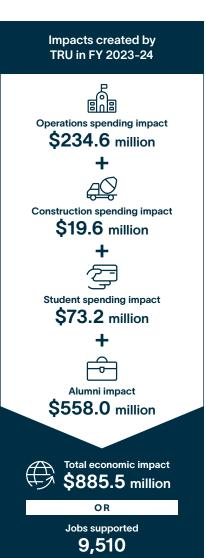
# **Operations spending impact**

TRU adds economic value to the Thompson Rivers College Region as an employer of regional residents and a large-scale buyer of goods and services. In FY 2023-24, the university employed faculty and staff equivalent to 1,603 full-time employees, 92% of whom lived in the Thompson Rivers College Region. Total payroll at TRU was \$175.6 million, much of which was spent in the region for groceries, mortgage and rent payments, dining out, and other household expenses. In addition, the university spent \$81.4 million on day-to-day expenses related to facilities, supplies, and professional services.

TRU's day-to-day operations spending added \$234.6 million in income to the region during the analysis year. This figure represents the university's payroll, the multiplier effects generated by the in-region spending of the university and its employees, and a downward adjustment to account for funding that the university received from regional sources. The \$234.6 million in added income is equivalent to supporting 2,297 jobs in the region.

# **Construction spending impact**

TRU spends millions on construction each year to maintain its facilities, create additional capacities, and meet its growing educational demands. While the amount varies from year to year, this spending generates a short-term infusion of spending and jobs in the regional economy. The quick infusion of income and jobs that occurred in the regional economy as a result of this construction spending is considered short-term due to the one-time nature of such projects. Nonetheless, the university's construction spending had a substantial impact on the regional economy in FY 2023-24, equal to \$19.6 million in added income and equivalent to supporting 171 jobs.



## Student spending impact

Around 78% of students attending TRU originated from outside the region in FY 2023-24, and some of these students relocated to the Thompson Rivers College Region to attend TRU. These students may not have come to the region if the university did not exist. In addition, some in-region students, referred to as retained students, would have left the Thompson Rivers College Region if not for the existence of TRU. While attending the university, these relocated and retained students spent money on groceries, accommodation, transportation, and other household expenses. This spending generated \$73.2 million in added income for the regional economy in FY 2023-24, which supported 1,050 jobs in the Thompson Rivers College Region.

#### Impact of Indigenous and international students

Indigenous and international students are an important part of the TRU community. In FY 2023-24, TRU served 2,276 self-identified Indigenous students, along with 7,719 international students, many of whom relocated to the Thompson Rivers College Region. These students brought new money to the regional economy through their spending on housing, food, and other living expenses. In FY 2023-24, Indigenous student spending generated \$2.2 million in added income for the provincial economy, along with international student spending generating \$39.5 million.

It is estimated that 57% of Indigenous students and 35% of international students remain in the region after finishing their time at TRU. Today, thousands of these students are employed in the Thompson Rivers College Region, receiving higher earnings and increasing the productivity of the businesses that employ them. In FY 2023-24, Indigenous alumni generated \$176.7 million in added income for the economy, along with international alumni generating \$62.1 million.

## **Alumni impact**

The education and training TRU provides for regional residents has the greatest impact. Since its establishment, students have studied at TRU and entered the regional workforce with greater knowledge and new skills. Today, thousands of former TRU students are employed in the Thompson Rivers College Region. As a result of their TRU educations, the students receive higher earnings and increase the productivity of the businesses that employ them. In FY 2023-24, TRU alumni generated \$558 million in added income for the regional economy, which is equivalent to supporting 5,992 jobs.

# **Total impact**

TRU added \$885.5 million in income to the Thompson Rivers College Region economy during the analysis year, equal to the sum of the operations and construction spending impacts, the student spending impact, and the alumni impact. For context, the \$885.5 million impact was equal to approximately 7.4% of the total gross regional

product (GRP) of the Thompson Rivers College Region. This contribution that the university provided on its own is greater than the entire manufacturing industry in the region.

TRU's total impact can also be expressed in terms of jobs supported. The \$885.5 million impact supported 9,510 regional jobs, using the jobs-to-sales ratios specific to each industry in the region. This means that one out of every 10 jobs in the Thompson Rivers College Region is supported by the activities of TRU and its students. In addition, the \$885.5 million, or 9,510 supported jobs, stemmed from different industry sectors. Among non-education industry sectors, TRU's activity and alumni in the retail trade industry sector supported 1,777 jobs in FY 2023-24. These are impacts that would not have been generated without the university's presence in the Thompson Rivers College Region.

**One out of every 10 jobs** in the Thompson Rivers College Region is supported by the activities of TRU and its students.

**Top industry impacts (jobs supported)** 



1,777

Retail Trad



1,629

Health Care & Social Assistance



980

Accommodation & Food Services



500

Public Administration



473

Construction



# **Investment analysis**



An investment analysis evaluates the costs associated with a proposed venture against its expected benefits. If the benefits outweigh the costs, then the investment is financially worthwhile. The analysis presented here considers TRU as an investment from the perspectives of students, taxpayers, and society in British Columbia.

## Student perspective

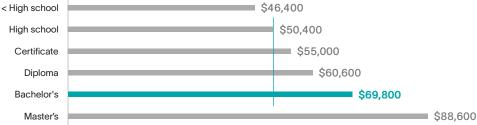
In FY 2023-24, TRU served 27,086 credit and 2,165 non-credit students. In order to attend the university, the students paid for tuition, fees, books, and supplies. Additionally, students gave up money they would have otherwise earned had they been working instead of attending university. The total investment made by TRU's students in FY 2023-24 amounted to a present value of \$424.7 million, equal to \$168.5 million in out-of-pocket expenses and \$256.3 million in forgone time and money.

In return for their investment, TRU's students will receive a stream of higher future earnings that will continue to grow throughout their working lives. For example, the average TRU bachelor's degree graduate from FY 2023-24 will see an increase in earnings of \$19,400 each year compared to a person with a high school diploma or equivalent working in British Columbia. Over a working lifetime, the benefits of the bachelor's degree over a high school diploma will amount to an undiscounted value of \$698.4 thousand in higher earnings per graduate. Altogether, TRU's FY 2023-24 students will receive \$586.2 million in higher future earnings over their working lives, as a result of their education and training at TRU.

The students' benefit-cost ratio is 1.4. In other words, for every dollar students invest in TRU, in the form of out-of-pocket expenses and forgone time and money, they will receive a cumulative value of \$1.40 in higher future earnings. Annually, the students' investment in TRU has an average annual internal rate of return of 10.4%.



in British Columbia.



Source: Derived from data supplied by Statistics Canada and the Lightcast CRIO model.



#### **Taxpayer perspective**

TRU generates more in tax revenue than it takes. These benefits to taxpayers consist primarily of taxes that the provincial government will collect from the added revenue created in the province. As TRU students earn more, they will make higher tax payments throughout their working lives. Students' employers will also make higher tax payments as they increase their output and pur-

chases of goods and services. By the end of the FY 2023-24 students' working lives, the provincial government will have collected a present value of \$486.6 million in added tax revenue.

Benefits to taxpayers also consist of savings generated by the improved lifestyles of TRU students and the corresponding reduced government services. Education is statistically correlated with a variety of lifestyle changes. Students' TRU educations will

For every dollar of public money invested in TRU, taxpayers will receive a cumulative value of \$5.10 over the course of the students' working lives.

generate savings in three main categories: 1) healthcare, 2) crime, and 3) income assistance. Improved health will lower students' demand for health care services. In addition, students will be less likely to interact with the criminal justice system, resulting in a reduced demand for law enforcement and reduced victim costs. TRU students will be more employable, so their reduced demand for income assistance such as welfare and unemployment benefits will benefit taxpayers. For a list of study references, contact the university for a copy of the main report. Altogether, the present value of the benefits associated with a TRU education will generate \$10.2 million in savings to provincial taxpayers.

Total taxpayer benefits amount to \$496.7 million, the present value sum of the added taxes and public sector savings. Taxpayer costs are \$96.5 million, equal to the amount of provincial government funding TRU received in FY 2023-24. These benefits and costs yield a benefit-cost ratio of 5.1. This means that for every dollar of public money invested in TRU in FY 2023-24, taxpayers will receive a cumulative value of \$5.10 over the course of the students' working lives. The average annual internal rate of return for taxpayers is 38.3%, which compares favorably to other long-term investments in the public and private sectors.

# Social perspective

Society as a whole in British Columbia benefits from the presence of TRU in two major ways. Primarily, society benefits from an increased economic base in the province. This is attributed to higher student earnings and increased business output, which raise economic prosperity in British Columbia. Benefits to society also consist of the savings generated by the improved lifestyles of TRU students. As discussed in the previous section, education is statistically correlated with a variety of lifestyle changes that generate social savings. Note that these costs are avoided by the consumers but are distinct from the costs avoided by the taxpayers outlined above.

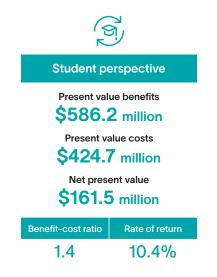
Healthcare savings include avoided medical costs associated with smoking, alcohol dependence, obesity, and mental illness. Crime savings include reduced criminal justice system expenditures, lower victim costs, and increased productivity of individuals who are working rather than spending time in custody. Income assistance savings include the reduced demand for employment insurance benefits and employment-related social assistance. For a list of study references, contact the university for a copy of the main report.

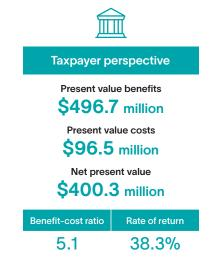
Altogether, the social benefits of TRU equal a present value of \$3.9 billion. These benefits include \$3.8 billion in added income through students' increased lifetime earnings and increased business output, as well as \$25.4 million in social savings related to health, crime, and income assistance in British Columbia. People in British Columbia invested a present value total of \$533.8 million in TRU in FY 2023-24. These costs include all university and student costs.

The benefit-cost ratio for society is 7.2, equal to the \$3.9 billion in benefits divided by the \$532.1 million in costs. In other words, for every dollar invested in TRU, people in British Columbia will receive a cumulative value of \$7.20 in benefits. The benefits of this investment will occur for as long as TRU's FY 2023-24 students remain employed in the provincial workforce.

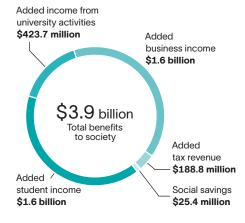
# **Summary of investment analysis results**

The results of the analysis demonstrate that TRU is a strong investment for all three major stakeholder groups-students, taxpayers, and society. As shown, students receive a great return for their investments in a TRU education. At the same time, taxpayers' investment in TRU returns more to government budgets than it costs and creates a wide range of social benefits throughout British Columbia.






#### Social benefits in **British Columbia from TRU**




Source: Lightcast impact model.



<sup>\*</sup> The rate of return is not reported for the social perspective because the beneficiaries are not necessarily the same as the original investors.

# Conclusion

The results of this study demonstrate that TRU creates value from multiple perspectives. The university benefits regional businesses by increasing consumer spending in the region and supplying a steady flow of qualified, trained workers to the workforce. TRU enriches the lives of students by raising their lifetime earnings and helping them achieve their individual potential. The university benefits provincial taxpayers through increased tax receipts and a reduced demand for government-supported social services. Finally, TRU benefits society as a whole in British Columbia by creating a more prosperous economy and generating a variety of savings through the improved lifestyles of students.



## About the study

Data and assumptions used in the study are based on several sources, including the FY 2023-24 academic and financial reports from TRU, industry and employment data from Statistics Canada, outputs of Lightcast's Canadian Regional Input-Output model, and a variety of studies and surveys relating education to social behaviour. The study The results of this study demonstrate that TRU creates value from multiple perspectives.

applies a conservative methodology and follows standard practice using only the most recognized indicators of investment effectiveness and economic impact. For a full description of the data and approach used in the study, please contact TRU for a copy of the main report.



Lightcast is a labour market analytics firm that integrates data from a wide variety of sources to serve professionals in postsecondary education, economic development, workforce development, talent acquisition, and site selection. Lightcast is a leading provider of economic impact studies and labour market data to educational institutions in Canada, the U.S. and internationally. Since 2000, Lightcast has completed over 2,800 economic impact studies for institutions across three countries. For more information about Lightcast's products and services, visit lightcast.io/solutions/education.